Crydom

See full Datasheet below...



BUY NOW



BUY NOW

masterelectronics.com & onlinecomponents.com are **authorized** e-commerce distributors of electronic components.



Crydom





The Global Expert in Solid State Relay Technology







ABOUT US

Crydom, a brand of Custom Sensors & Technologies (CST) and **global expert in Solid State Relay Technology**, has a distinguished record of providing high quality, world class Solid State Relay and Control Products for a variety of heating, lighting and motion control applications. Crydom products, coupled with **unparalleled technical support, timely delivery and competitive pricing**, provide Crydom's clients with the innovative products and support necessary to succeed in today's competitive and fast paced global markets.

Crydom's extensive selection of standard off-the-shelf products is constantly being updated and expanded through its continuous improvement and aggressive new product development programs. Utilizing state of the art designs, materials and technology, Crydom offers a wide range of AC and DC output SSRs in industry standard Panel Mount, PCB Mount and DIN Rail packages, all **meeting global safety and standards agency requirements** such as CE, RoHS, UL, IEC, etc.

Bolstered by four decades of Solid State Relay operations experience, Crydom also specializes and encourages **adapted and fully custom-designed SSR products** for nearly any application where unique specifications and optimized performance are critical for success.

Crydom's modern purpose-built 100,000 square foot manufacturing facility houses all aspects of its ISO certified operation including Design and Development Engineering, Manufacturing Operations and Quality Assurance, Customer Service, Finance, Marketing and General Management, permitting close coordination of all aspects of Crydom's activities. Applications Engineering and Sales support are both performed in the field to provide Crydom's Customers with the unparalleled technical and commercial support.

Following rigid design guidelines and standards, Crydom products have set the bench mark for SSR performance and reliability world wide. In addition to **award winning designs**, Crydom has acquired an impressive list of **patents** related to SSRs and Solid State Controls, while continuing to develop new circuit and technology-related inventions as part of **extensive R&D programs**.

To learn more about Crydom SSR technology and products, or how an alliance with Crydom can contribute to the success of your project, visit **www.crydom.com** or contact your authorized Crydom Distributor or Crydom Customer Service Representative today.

DIN RAIL OR PC MOUNTED PLUG-IN SOLID STATE RELAYS & SOCKETS "LIFEPLUS ED SERIES" PLUG IN SOLID STATE RELAYS

Crydom's new "LifePlus ED Series" of AC and DC Output Plug-in Solid State Relays are designed to replace industry standard 12 x 29 mm plug-in Electromechanical Relays. Crydom's proven Solid State Relay Technology offers substantial performance advantages over traditional EMR switching solutions in many applications including significantly greater life expectancy (>100 million operations), contactless high speed switching which eliminates contact bounce, arcing and resulting electrical noise, precise low power logic compatible control inputs, acoustically silent operation and high shock and vibration resistance.

Available in a SPST N.O. configuration, the "LifePlus ED series" offer output ratings of either 3 or 5 Amps rms at 24 to 280 VAC, or 5 Amps DC at 1 to 48 or 1 to 80 VDC, all at 40 °C ambient temperature. AC outputs incorporate Crydom's proven Back-to-Back SCR technology while DC outputs utilize high efficiency FETs, both technologies resulting in the lowest possible on-state power dissipation and high surge current ratings which makes the "Crydom LifePlus" an excellent choice for applications such as small Motors, Solenoids, Heaters and Lamps. Optically isolated control inputs available include 3 to 15 VDC, 18 to 32 VDC, 48 to 72 VDC, 18 to 36 VAC and 90 to 140 VAC.

Cydom's "LifePlus ED Series" are UL 508 recognized for both general purpose and motor control applications and compliant to IEC 62314 LC-A resistive and LC-B inductive application requirements. They are also CE certified to the IEC Low Voltage Directive and compliant to the IEC EMC directive.

"LIFEPLUS ED SERIES" DIN RAIL AND PCB MOUNT ACCESSORY SOCKETS

The "LifePlus ED Series" includes accessory sockets accepting the Crydom ED Series SSRs and industry standard 12 x 29 mm plug-in relay packages. One version socket fits standard 35 mm DIN rail while a second version is PCB mountable, allowing direct replacement of SPST N.O. EMRs in both type installations. Equipped with screws for wire termination and a positive latch for relay retention, the "LifePlus ED Series" sockets provide an easy means to install and utilize Crydom ED Series Solid State Relays.

Featuring all solid state construction, "LifePlus ED Series" SSRs and Sockets provide an excellent improvement in performance over traditional EMRs. For more information on "Crydom LifePlus" Series SSRs, contact the nearest Crydom Distributor, Representative or Local Crydom Sales Office, or visit our website at www.crydom.com.



Output Specifications (A)

Transient Overvoltage [Vpk]

Operating Voltage Range (47-63 Hz) [Vrms]



ED24x5



Maximum Off-State Leakage Current @ Maximum Operating Voltage [mArms]

ED Series AC Output Pluggable SSRs

- 12 x 29 mm industry standard plug-in package
- 3 & 5 Amps output power rating available
- 3 to 15 VDC, 18 to 32 VDC, 48 to 72 VDC, 18 to 36 VAC & 90 to 140 VAC control input options available
- Plug in replacement of EMRs
- Convenient Quick Connect terminals for PCB or direct wiring
- Fits standard DIN rail & PCB mountable sockets, also available as accessories
- UL & IEC Resistive/Motor Ratings available

ED24x3

- LED input status indicator
- Zero Voltage for resistive loads and Random Turn-On for inductive loads versions available

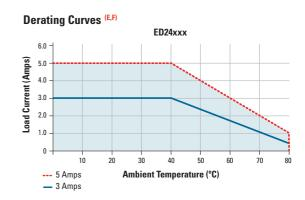
24-280 VAC

0.1

Minimum Off-State dy/dt @ Maximum Rated Voltage [V/µsec]		500		500			
Maximum Load Current [Arms]		3		5			
Minimum Load Current [Arms]		150 mA					
1 Cycle Surge Current (50/60 Hz) [Apk]		240 / 250 (B)		600 / 625 (A)			
Maximum I ² t for Fusing (50/60Hz) [A ² sec]		285 / 260		1780 / 1620			
Maximum On-State Voltage Drop @ Rated Current [Vp	k]		≤1.1				
Minimum Power Factor (with Maximum Load)			0.5				
UL 508 Resistive Load @ 280 VAC [Arms]		3		5			
UL 508 Motor Controller @ 240 VAC [HP]		1/4		1/2			
IEC 62314 LC-A @ 280 VAC [FLA]		3		5			
IEC 62314 LC-B @ 240 VAC [Kw]		0.37		0.55			
Input Specifications (A)	ED24Dx	ED24Cx	ED24Fx	ED24E5	ED24B5		
Control Voltage Range	3-15 VDC	18-32 VDC	48-72 VDC	18-36 VAC	90-140 VAC		
Minimum Turn-On Voltage	3 VDC	18 VDC	48 VDC	18 VAC	90 VAC		
Must Turn-Off Voltage	1.9 VDC	10.5 VDC	24 VDC	10 VAC	48 VAC		
Maximum Reverse Voltage [VDC]			6				
Minimum Input Current (for on-state)	3.8 mA @ 3 VDC	3.8 mA @ 18 VDC	3.8 mA @ 48 VDC	3.8 mA @ 18 VAC	3.2 mA @ 90 VAC		
Maximum Input Current	33.8 mA @ 15 VDC	6.9 mA @ 32 VDC	5.8 mA @ 72 VDC	8.5 mA @ 36 VAC	4.9 mA @ 140 VAC		
Nominal Input Impeadance [Ohm]	500	4.8 K	12.5 K	4.5 K	28 K		
Maximum Turn-On Time [msec] (Zero Voltage)			1/2 Cycle (C)				
Maximum Turn-Off Time [msec]			1/2 Cycle (D)				
General Specifications (A)		ED24x3		ED24x5			
Dielectric Strength, Input to Output to Base (50/60Hz) [3750					
Minimum Insulation Resistance @ 500 VDC		10 ⁹					
Maximum Capacitance, Input to Output [pF]			10				
Ambient Operating Temperature Range [°C] -30 to 80							
Ambient Storage Temperature Range [°C]	-40 to 125						
IP ratings	IP00 / IP10 when mounted in PCBSED / DRSED socket or equivalent						
Housing Material	PBT 30% GF, UL 94 V0						
Terminal Finish		Sulfamate Nickel					
LED Status Indicator for Control Input			On: Green				
Weight (typical) [oz] (gr)		0.705 (20)		1.06 (30)			
Humidity	5 to 85% HR						
Terminal type / size [in] (mm)	Quick Connect / 0.187 x 0.02 (4.75 x 0.51)						

General Notes

- (A) All parameters at 25°C unless otherwise specified.
- (B) T₁ = 25°C, time: 20 msec. (50 Hz) / 16.6 msec. (60 Hz).
- (C) Turn-On time for Random-type AC Output (R suffix) is 0.1 msec for DC Control Models, and for AC Control Models
- (D) Turn-Off Time for AC output versions with AC control is 30 msec.
- (E) UL ratings are for relays only. To achieve maximum ratings, there must be a minimum spacing of 0.67 in (≥17 mm) between the devices in free air.
- (F) 100% Duty Cycle





crydom

Part Number Nomenclature



Operational Current

3: 3 Amps (not available with B & E suffixes) **5**: 5 Amps

24







Control Voltage B: 90-140 VAC C: 18-32 VDC D: 3-15 VDC (G)

Switching Mode

F: 18-36 V∆C F: 48-72 VDC

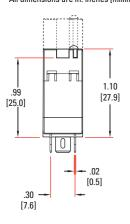
Required for valid part number

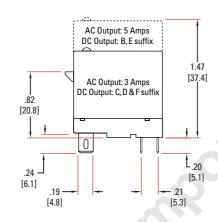
For options only and not required for valid part number

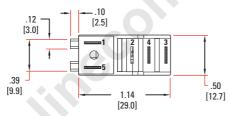
Blank: Zero Voltage Turn-On (AC Output only)
R: Random Turn-On (AC Output only)

Mechanical Dimensions

Tolerances: ±0.02 in / 0.5 mm All dimensions are in: inches [millimeters]



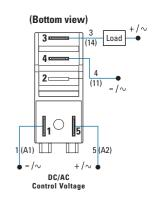




- (G) 5-15 VDC range for ED06/10D5
- (H) DC inductive loads must be diode suppressed.
- (J) No grounding required.
- (K) For sockets intended for AC input control voltage, the AC line can be wired to either DRSED socket terminal 1 (A1-) or terminal 5 (A2+). Proper polarity must be observed for DC input control voltage sockets being terminal 5 (A2+) positive with respect to terminal 1 (A1-).
- (L) For AC loads, the AC line can be wired to either DRSED socket terminal 4 (11) or terminal 3 (14). The AC load may also be wired on either the line or neutral side of the SSR. For DC loads, the proper polarity must be observed for the power supply, load and DRSED socket with terminal 3 (14) being positive with respect to terminal 4 (11).

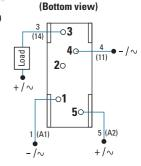
Wiring Diagram (H,J)

RELAY (K,L) Part no.: ED series



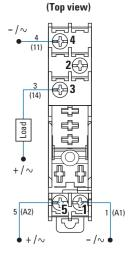
SOCKET

Part no.: PCBSED



SOCKET (M,N)

Part no.: DRSED



- (M) Minimum wire strip lenght 0.197 in (5 mm), maximum 0.256 in (6.5 mm) for wiring socket DRSED
- (N) Input / Output terminals screw M3 Combo Drive for socket DRSED.

ED Series Accessories

DRSED



DIN Rail Mountable Socket

Part no.: DRSED

Fingersafe IP10 DIN rail mountable socket to mount ED series relays onto standard 35 mm DIN rail. Rated at 250 V AC/DC, 12 Amps. The DRSED includes M3 Combo screws.

PCBSED



PC Board Mountable Socket

Part no.: PCBSED

PC Board mountable socket for ED series relays. Rated at 250 V AC/DC, 12 Amps. Suggested Pin-out hole diameter: 1.0 mm

Questions?

America Tel.: +1 (877) 502 5500

EMEA Tel.: +44 (0) 1202 606030

e-mail: sales-europe@crydom.com

Asia Tel.: +86 (0) 21 2401 7766 e-mail: sales-cn@crydom.com

Call or e-mail:

e-mail: sales@crydom.com







ED Series DC Output Pluggable SSRs

- 12 x 29 mm industry standard plug-in package
- 5 Amps output power rating
- 5 to 15 VDC, 18 to 32 VDC, 48 to 72 VDC, 18 to 36 VAC & 90 to 140 VAC control input options available
- Plug in replacement of EMRs
- Convenient Quick Connect terminals for PCB or direct wiring
- Fits standard DIN rail & PCB mountable sockets, also available as accessories
- UL & IEC Resistive/Motor Ratings available
- LED input status indicator

Output Specifications (A)		ED06x5		ED10x5				
Absolute maximum operating voltage [VDC]		60		100				
Rated Voltage [VDC]		1-48		1-80				
	EDxxD5	EDxxC5	EDxxF5	EDxxE5	EDxxB5			
Maximum Off-State Leakage Current @ Rated Voltage [µA]		22////00	20 (P)					
Maximum Load Current [A]			5					
Minimum Load Current [A]			0.1					
Maximum Surge Current (10ms) [ADC]			60 (Q)					
Maximum On-State Voltage Drop @ 40°C Rated Current [VD	DC1		≤ 0.3					
Maximum On-State Resistance (RDS-ON) [Ohm]			0.034 (R)					
Maximum PWM (Hz)	500	500	500	N/A	N/A			
UL 508 Resistive Load @ Rated Voltage [A]	5	5	5	5	5			
UL 508 Motor Controller@ Rated Voltage [FLA]	2	2	2	1.5	1.5			
IEC 60947-4-1 DC-1@ Rated Voltage [ADC]	5	5	5	5	5			
IEC 60947-4-1 DC-3@ Rated Voltage [FLA]	5	5	5	5	5			
• • •								
Input Specifications (A)	EDxxD5	EDxxC5	EDxxF5	EDxxE5	EDxxB5			
Control Voltage Range	5-15 VDC	18-32 VDC	48-72 VDC	18-36 VAC	90-140 VAC			
Minimum Turn-On Voltage	5 VDC	18 VDC	48 VDC	18 VAC	90 VAC			
Must Turn-Off Voltage	1.3 VDC	2.0 VDC	4.0 VDC	4.0 VAC	11 VAC			
Maximum Reverse Voltage [VDC]			3					
Minimum Input Current (for on-state)	11 mA @ 5 VDC	10.7 mA @ 18 VDC	10.8 mA @ 48 VDC	12 mA @ 18 VAC	7.3 mA @ 90 VAC			
Maximum Input Current	42.8 mA @ 15 VDC	19.7 mA @ 32 VDC	16.3 mA @ 72 VDC	25.3 mA @ 36 VAC	10.9 mA @ 140 VAC			
Nominal Input Impeadance [Ohm]	350	1.6 K	4.4 K	1.5 K	12.5 K			
Maximum Turn-On Time [msec]			0.6					
Maximum Turn-Off Time [msec]			0.3					
General Specifications (A)	EDxxD5	EDxxC5	EDxxF5	EDxxE5	EDxxB5			
Dielectric Strength, Input/Output/Base (50/60Hz) [Vrms]			2500					
Minimum Insulation Resistance @ 500 VDC			10 ⁹					
Maximum Capacitance, Input/Output [pF]			10					
Ambient Operating Temperature Range [°C]			-30 to 80					
Ambient Storage Temperature Range [°C]			-40 to 125					
Housing Material	PBT 30% GF, UL 94 V0							
Terminal Finish	Sulfamate Nickel							
IP ratings	IP00 / IP10 when mounted in PCBSED / DRSED socket or equivalent							
LED Status Indicator for Control Input			On: Green					
Weight (typical) [oz] (gr)	0.705 (20)	0.705 (20)	0.705 (20)	1.06 (30)	1.06 (30)			

General Notes

Humidity

(A) All parameters at 25°C unless otherwise specified.

(P) Output Voltage is Maximum Operating Voltage, Control Voltage = 0 V, $T_{_{J}}$ = 25°C

(Q) Output Voltage = 2.5 VDC

Terminal type / size [in] (mm)

(R) At maximum load current

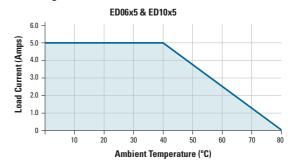
(S) UL ratings are for relays only. To achieve maximum ratings, there must be a minimum spacing of 0.63 in (≥16 mm) between the devices in free air

(F) 100% Duty Cycle

Derating Curves (S,F)

5 to 85% HR

Quick Connect / 0.187 x 0.020 (4.75 x 0.51)



crydom

AMERICA



United States & Canada

Crydom Inc 2320 Paseo de las Americas, Suite 201 San Diego, CA 92154

Sales Support:Tel.: +1 (877) 502 5500
Fax: +1 (619) 210 1590

Technical Support: Tel.: +1 (877) 702 7700

Mexico

Automatismo Crouzet S.A. de C.V.

Calzada Zavaleta 2505-C Col Sta Cruz Buenavista C.P. 72150 - Puebla

Sales Support:Toll free: 01 800 087 6333
Tel.: +52 (222) 409 7000 Fax: +52 (222) 409 7810

Technical Support: Toll free: 01 800 838 3736

Southern & Central

American Countries CST Latinoamerica Alameda Rio Negro, 1030, 18º andar – Conjunto 1803 CEP: 06454-000

Barueri - São Paulo Brasil

Tel.: +55 (11) 2505 7500 Fax: +55 (11) 2505 7507

EUROPE, MIDDLE EAST & AFRICA



United Kingdom

Crydom SSR Ltd Arena Business Centre Holyrood, Close Poole, Dorset BH17 7FJ

Sales Support Tel.: +44 (0) 1202 606030 Fax: +44 (0) 1202 606035

Tech Support

Austria & Switzerland

Tel.: +44 (0) 1202 606030 Fax: +44 (0) 1202 606035

Belgium

Tel.: +32 (0) 2 460 4413 Fax: +32 (0) 2 461 2614

France Tel.: +33 (0) 810 123 963 Fax: +33 (0) 810 057 605

Germany

Tel.: +49 (0) 180 3000 506 Fax: +49 (0) 180 3205 227

Tel.: +39 (0) 2 665 99 260 Fax: +39 (0) 2 665 99 268

Spain

Tel.: +34 902 876 217 Fax: +34 902 876 219

Netherlands Tel.: +31 (0) 71 582 0068 Fax: +31 (0) 71 542 1648

Middle East Africa & Other European **Countries**

Tel.: +44 (0) 1202 606030 Fax: +44 (0) 1202 606035

ASIA PACIFIC



China & Hong Kong

Custom Sensors & Technologies Asia (Shanghai) Ltd. 13th floor

Chang Feng International 89 Yunling Road (East) Putuo District

Shanghai, 200062

Sales Support Tel.: +86 (0) 21 6065 6699 Fax: +86 (0) 21 6065 7749

Tech Support

Taiwan **Custom Sensors &** Technologies

2F, No. 39, Ji-Hu Road Nei-Hu Dist. Taipei 114 Tel: +886 2 8751 6388 Fax: +886 2 2657 8725

South Korea

Custom Sensors & Technologies

2F, Jeil Bldg., 94-46 Youngdeungpo-dong 7-ga Youngdeungpo-gu, Seoul, 150-037 Tel.: +82 2 2629 8312 Fax: +82 2 2629 8310

CST Sensors India Pvt Ltd Unit 1301 and 1302 Prestige Meridian II

30 M.G.Road, Bangalore-560001 Tel: +91 (80) 4113 2204/05 Fax: +91 (80) 4113 2206

South East Asian & **Pacific Countries**

Custom Sensors & Technologies

2F, No. 39, Ji-Hu Road Nei-Hu Dist. Taipei 114, Taiwan Tel.: +886 2 8751 6388 Fax: +886 2 2657 8725

© 2011 Crydom Inc., All Rights Reserved.

Specifications are subject to change without prior notice. Crydom and the Crydom logo are registered trademarks of Crydom Inc.

CAT/CR/LP/EN

Distributed by: